Averaging of Fingerprint Template with Respect to Elastic Deformations

Ushmaev Oleg, Institute of Informatics Problems, Russian Academy of Sciences, <u>oushmaev@ipiran.ru</u> Arutyunyan Artem, Nuclear Safety Institute, Russian Academy of Sciences, <u>artem@ibrae.ac.ru</u>

Abstract

The paper describes a technique of generation of an "undeformed", i.e. averaged with respect to elastic deformations, fingerprint template. We offer to calculate the average "undeformed" fingerprint from multiple impressions. The averaging is based on the elastic model of fingerprint. Experiments show that the "undeformed" template improves fingerprint identification performance as measured by the FAR and FRR.

Key words: fingerprint recognition, elastic deformations, template improvement.

1. INTRODUCTION

The performance of fingerprint recognition algorithms is negatively affected by different factors: noises, differences in skin conditions, elastic distortions of fingerprints (fig.1) etc. In this paper we consider elastic deformations. The aim of our research is prior compensation (during enrollment) of elastic deformations of fingerprints.

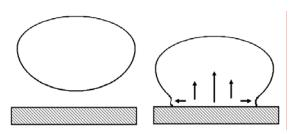


Figure 1: Origin of elastic deformations

There are different approaches to registration and modeling of elastic deformations. One of the first approaches was introduced by D.J. Burr [9], and used the concept of rubber masks. The way suggested by A.M. Bazen and S.H. Gerez [10, 11] is based on the thin-plate spline (TPS) models, firstly applied to biological objects by F.L. Bookstein [12]. This method requires determining correspondent points in two compared images (matching point) and it suffers from the lack of precision in case of few matching points. Modifications of TPS (approximate thin-plate splines and radial based function splines) were introduced by M. Fornefett, K. Rohr and H. Stiehl [13], [14]. They consider deformations of biological tissues. But this way also requires many matching points (more then 100) what is virtually impossible in fingerprint applications, because number of minutiae in fingerprint image rarely exceeds 50. This fact makes TPS and its variants hardly applicable to fingerprint deformations registration. Very interesting empirical approach has been suggested by R. Cappelli, D. Maio and D. Maltoni [15]. They developed analytical model of fingerprint deformation, however not specifying the algorithm for its registration.

The listed approaches and techniques don't provide us with direct tools for prior registration of fingerprint deformations. The only approach to prior deformation estimation has been proposed in [11]. Authors suggest that a fingerprint template can be averaged on-line. Additional information for averaging is obtained during each genuine match.

In this paper we combine averaging technique [11] and elastic model [16] of fingerprint deformation. The paper is organized as follows. Section 2 describes mathematical model of fingerprint deformations based on the elasticity theory. The technique of deformation averaging is in Section 3. Section 4 contains experimental results.

2. MODEL OF DEFORMATION

Let's represent a deformation of fingerprints as a mapping of images:

$$\mathbf{u}: \mathrm{Im}_1 \to \mathrm{Im}_2 \,, \tag{1}$$

$$\operatorname{Im}_{2}(x, y) = \operatorname{Im}_{1}(x + \mathbf{u}(x, y), y + \mathbf{u}(x, y)).$$
⁽²⁾

where Im_1 , Im_2 - fingerprint images, **u** - displacement field. Let's assume that fingerprint is elastic body. Dynamics of its deformation are defined by the following equations [17]:

$$\frac{\partial \sigma_{xy}}{\partial y} + \frac{\partial \sigma_{xx}}{\partial x} + f_x = \rho \frac{\partial^2 u_x}{\partial t^2};$$

$$\frac{\partial \sigma_{xy}}{\partial x} + \frac{\partial \sigma_{yy}}{\partial y} + f_y = \rho \frac{\partial^2 u_y}{\partial t^2};$$
(3)

$$\varepsilon_{xx} = \frac{\partial u_x}{\partial x}; \ \varepsilon_{yy} = \frac{\partial u_y}{\partial y}; \ \varepsilon_{xy} = \varepsilon_{yx} = \frac{1}{2} \left(\frac{\partial u_x}{\partial y} + \frac{\partial u_y}{\partial x} \right);$$

where u_x , u_y are the *x*- and *y*- components of displacements, $\mathbf{f} = (f_x, f_y)$ is external forces, ε is the strain tensor, σ is the stress tensor, ρ is the mass density.

Relations between tensors ε and σ obey Hooke's law:

$$\begin{pmatrix} \sigma_{xx} \\ \sigma_{yy} \\ \sigma_{xy} \end{pmatrix} = \mathbf{C} \begin{pmatrix} \varepsilon_{xx} \\ \varepsilon_{yy} \\ \varepsilon_{xy} \end{pmatrix},$$
(4)
$$\mathbf{C} = \frac{1}{E} \begin{pmatrix} 1 & -\nu & 0 \\ -\nu & 1 & 0 \\ 0 & 0 & (1+\nu) \end{pmatrix}.$$
(5)

where C is the stiffness matrix, E is the Young's modulus, v is the Poisson's ratio.

As known from the elasticity theory [17], steady-state solution (when the fingerprint is immobile in the surface of contact with a scanner) of (3) minimizes the following energy function:

$$E = -\iint_{S} (u_{x}f_{x} + u_{y}f_{y}) dxdy + + \frac{1}{2} \iint_{S} (\varepsilon_{xx}\sigma_{xx} + \varepsilon_{yy}\sigma_{yy} + \varepsilon_{xy}\sigma_{xy}) dxdy.$$
(6)

As shown in [16], the energy function can't be directly calculated from (6), because external forces $\mathbf{f} = (f_x, f_y)$ are unknown. We offer approximate solution of (6) that based on measurable fingerprint features.

Let's assume, that we have found paired minutiae sets $\{\mathbf{p}_i\}_{i=1}^m$ and $\{\mathbf{q}_i\}_{i=1}^m$ on the first and second images respectively (fig.2). We replace action of forces $\iint_{S} (u_x f_x + u_y f_y) dx dy$ with mean-square

discrepancy:




Figure 2: Minutiae correspondence

The final energy functional is a sum of the internal deformation energy and the substitute of the external forces work (7):

$$D(\mathbf{u}) = E_d(\mathbf{u}) + \alpha L^2(\mathbf{u}), \qquad (8)$$

where α is the weight coefficient, E_d is the internal deformation energy:

$$E_d = \frac{1}{2} \iint_{S} \left(\varepsilon_{xx} \sigma_{xx} + \varepsilon_{yy} \sigma_{yy} + \varepsilon_{xy} \sigma_{xy} \right) dx dy .$$
(9)

Minimum of (8) defines relative deformation of the first image Im_1 to the second image Im_2 . An example of fingerprint deformation is in the Fig. 3.

3. MODEL OF UNDEFORMED FINGERPRINT

Let's assume that we enrolled k+1 fingerprint images: Im_0 , Im_1 , ..., Im_k . Relative deformation of Im_j to Im_0 is denoted as \mathbf{u}_j . Let's define an "undeformed" fingerprint image as a minimum of the following function:

$$\mathbf{u}_{\min} = \min_{\mathbf{u}} \left(\sum_{j=1}^{k} E_d \left(\mathbf{u} - \mathbf{u}_j \right) + E_d \left(\mathbf{u} \right) \right).$$
(10)

Physically the function (10) is the total energy of deformation from condition \mathbf{u}_{\min} to every impression Im_0 , Im_1 , ..., Im_k . "Average" fingerprint image is result of the following mapping $\text{Im}_{\min} = \mathbf{u}_{\min}(\text{Im}_0)$ (fig.4).

The solution of (10) depend only on positions of minutiae points in fingerprint images. We can calculate the "undeformed" condition not only for fingerprint image but also for the ISOcompliant fingerprint template. It allows adding the proposed technique on operating fingerprint identification systems.




Figure 3: Example of deformation calculation (a,b – source images, c – displacement field, d- binarized image overlap).

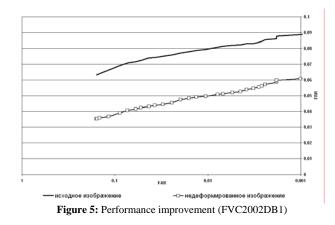


Figure 4: Deformation averaging (undeformed image is on the right)

4. EXPERIMENTS

Let's briefly describe our experiments with the "averaging" of fingerprint templates. We employ the Biolink fingerprint recognition SDK and the public available FVC2002DB1 dataset [18]. The FVC2002DB1 contains 8 impressions of 100 different fingerprints (as total 800 images). Let's denote it as Im_{j}^{i} , where *i* is the impression index, *j* is the fingerprint index. We randomly select 4 impression subset i_1, i_2, i_3, i_4 . The query dataset contains averaged fingerprint templates generated from Im_{j}^{i} , $\text{Im}_{j}^{i_2}$, $\text{Im}_{j}^{i_3}$,

Im $_{j}^{i_{4}}$ (100 templates). The target dataset contains 400 templates (4 impressions of 100 fingerprints). As total, we have 400 genuine and 39600 impostor matches for each subset $i_{1}, i_{2}, i_{3}, i_{4}$. The we measure FAR and FRR. DET curves of fingerprint recognition are in the Fig. 5. The "undeformed" fingerprint template significantly improves performance as measured by the DET.



CONCLUSION

We proposed the technique of generation of "undeformed" fingerprint image and generation of "undeformed" fingerprint template. The technique allows improving fingerprint recognition performance as measured by the FAR and FRR. In further we plan fusion of our fingerprint "averaging" with mosaicing technique [19,20].

ACKNOWLEDGEMENTS

This work was supported by RFBR, grant #10-07-00433.

REFERENCES

- Wilson C.L., Watson C.I., Garris M.D., and Hicklin A., Studies of Fingerprint Matching Using the NIST Verification Test Bed (VTB) // available at <u>ftp://sequoyah.nist.gov/pub/nist_internal_reports/ir</u> <u>7020.pdf</u>
- Lee H.C. and Gaenssley R.E., Advances in Fingerprint Technology, Elsevier, New York, 1991.
- S. Pankanti, S. Prabhakar and A.K. Jain, On the Individuality of Fingerprints, IEEE Trans. PAMI, 2002, 24(8), pp. 1010-1025.
- Eleccion M. Automatic Fingerprint Identification, IEEE Spectrum, 1973, 10, p.36-45.
- Halici U., Jain L.C., Erol A. Introduction to Fingerprint Recognition, Intelligent Biometric Techniques in Fingerprint and Face Recognition, CRC Press, 1999.
- 6. *Wayman J., et al.* Biometric Systems: Technology, Design and Performance Evaluation. London: Springer Verlag, 2005.
- 7. Watson C., Wilson C., Indovina M., Cochran B. NISTIR 7249, Two Finger Matching With Vendor SDK Matchers, July 2005.
- Jain A.K., Hong L., Pankanti S., Bolle R. An Identity-Authentication System Using Fingerprints // Proc. of IEEE, 1997, 85(9), p.1365-1388.
- Burr D.J., "A Dynamic Model for Image Registration" Computer Graphics Image Processing Vol. 15 pp. 102-112, 1981
- Bazen A.M., Gerez S.H., Thin-Plate Spline Modelling of Elastic Deformation in Fingerprints, Proceedings of 3rd IEEE Benelux Signal Processing Symposium, 2002.
- A. Ross, S. Dass and A. K. Jain, Estimating Fingerprint Deformation, Proc. of International Conference on Biometric Authentication (ICBA), (Hong Kong), LNCS vol. 3072, pp. 249-255, Springer Publishers, July 2004.
- Bookstein F.L., Principal Warps: Thin-Plate Splines and the Decomposition of Deformations, IEEE Trans. PAMI, 1989, 11(6), pp. 567-585.
- M. Fornefett, K. Rohr and H.S. Stiehl, Elastic Medical Image Registration Using Surface Landmarks with Automatic Finding of Correspondences, In A. Horsch and T. Lehmann, editors Proc.

Workshop Bildverarbeitung fur die Medizinl, Informatik actuell, Munchen, Germany, Springer-Verlag Berlin Heidelberg, 2000, pp. 48-52.

- M. Fornefett, K. Rohr and H.S. Stiehl, Radial Basis Functions with Compact Support for Elastic Registration of Medical Images, Image and Vision Computing, 19 (1-2), 2001, pp. 87-96.
- Raffaele Cappelli, Dario Maio, Davide Maltoni, Modelling Plastic Distortion in Fingerprint Images, ICAPR2001, pp. 369-376.
- 16. Sergey Novikov and Oleg Ushmaev, "Registration and Modelling of Elastic Deformations of Fingerprints". Biometric Authentication (ECCV 2004 International Workshop, BioAW2004), Prague, Chezh Republic, May2004, Proceedings. Springer, Eds. Davide Maltoni, Anil K. Jain. pp. 80-88.
- 17. Landau L.D., Lifshitz E.M. Theory of elasticity, 3rd ed. Butterworth-Heinemann, 1986.
- FVC2002, the Second International Competition for Fingerprint Verification Algorithms, bias.csr.unibo.it/fvc2002
- Choi K., Choi H., Kim J. Fingerprint Mosaicking by Rolling and Sliding // Proc. AVBPA2005, p.260-269
- Ratha N., Connell J., Bolle R. Image Mosaicing for Rolled Fingerprint Construction // Proc. ICPR1998, p. 1651-1653.

About authors



Oleg Ushmaev received the MS degree in Math from Lomonosov Moscow State University in 2002 and the PhD degree in Computer Science from the Institute of Informatics Problems, Russian Academy of Sciences, in 2004. He is leading scientist in the Institute of Informatics Problems. Until 2009 he worked as R&D Director with fingerprint vendor Biolink Solutions. His research interests include multimodal biometrics, fingerprint

recognition and statistical pattern recognition.



Artem Arutyunyan received the MS degree in Computer Science for Lomonosov Moscow State University in 2002 and the PhD degree in Computer Science from the Institute of Informatics Problems, Russian Academy of Sciences, in 2010. Now he is scientist in the Nuclear Safety Institute, Russian Academy of Sciences. His research interests include fingerprint recognition, biometric systems performance evaluation and statistical

pattern recognition.